# Optical Computing Fundamentals and Applications TuF3.4 (Invited)

2022 IEEE Photonics Conference (IPC)

#### Novel Technologies for Computing & High Capacity Transmission

15 November 2022

Chris Cole, Coherent Corp.





#### Abstract

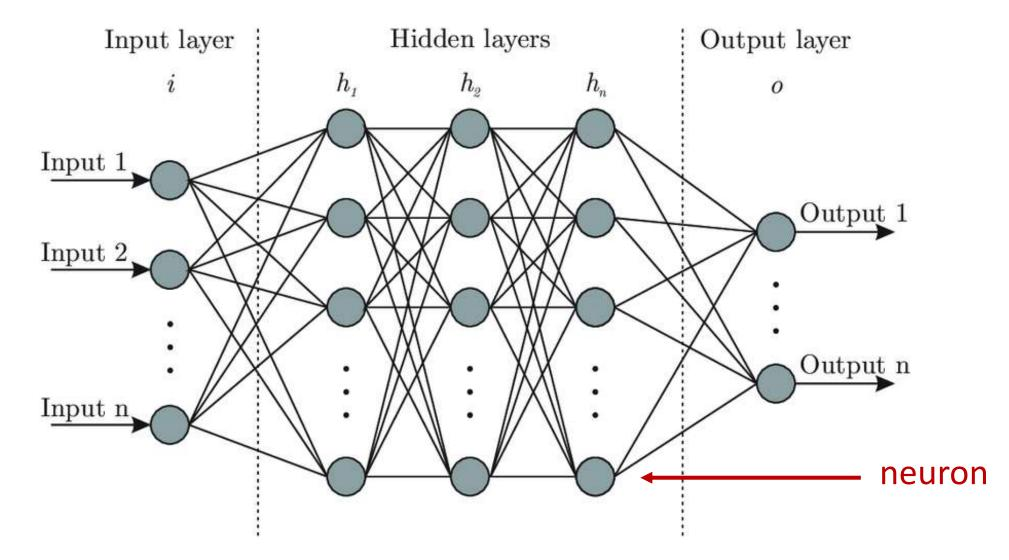
Optical computing has been proposed as a replacement for electrical computing to reduce energy use of math intensive programmable applications like machine learning. This presentation introduces optical computing in its historical context. It then shows that objective comparison requires separate calculation of data transfer and computing energy use. Detailed analysis of electrical and optical addition, multiplication and convolution shows that optical computing does not reduce energy use, in stark contrast to optical data transfer. Further, precision inherent to optical computing is of no value in general purpose applications like in the data center and is rarely, if ever, properly measured.

# Outline

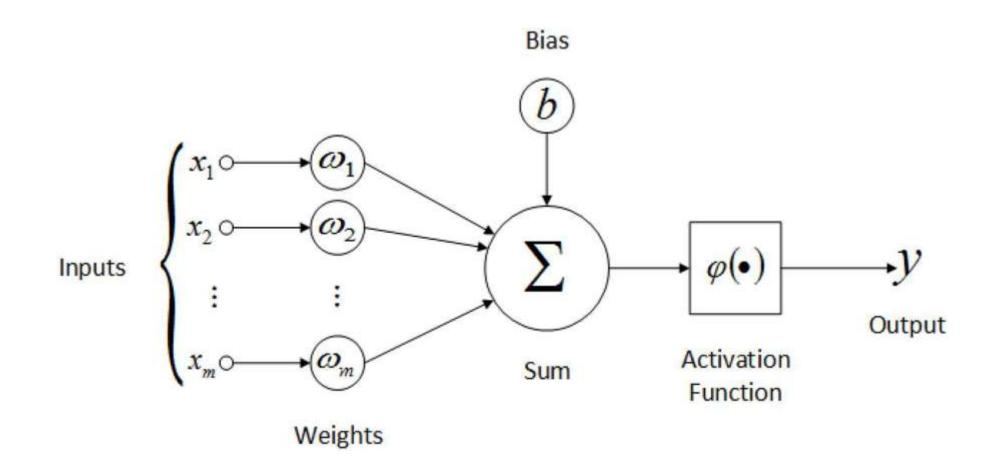
# Neural Networks Demystified

- Optical Computing Examples
- Addition
- Multiplication
- Convolution
- Precision
- Discussion

#### Inference Neural Network



#### Neuron



#### Machine Learning Terms

Machine Lea	Computation			
Infere				
input	inputs	Х	x	
weight	weights	W	W	
Applying	weights	W X	W x	
bias	biases	b	b	
Activa	ation	f(•)		
output	outputs	У	У	
Neu	ron	$y = f(\mathbf{w}' \mathbf{x} + \mathbf{b})$		
Layer (except input)		$\mathbf{y} = f(W \mathbf{x} + \mathbf{b})$		
Training				

# Machine Learning Terms and their Communication Equivalents

Machine Lea	Machine Learning Term		utation	Communication Term	
Inference				Signal Processing	
input	inputs	x	X	input	input vector
weight	weights	W	W	coefficient	coefficient matrix
Applying	Applying weights		W x	Filtering	
bias	biases	b	b	threshold	threshold vector
Activation		f(•)		Detection	
output	outputs	У	У	output	output vector
Neuron		$y = f(\mathbf{w}' \mathbf{x} + \mathbf{b})$		MISO Receiver	
Layer (except input)		$\mathbf{y} = f(\mathbf{V})$	√ <b>x</b> + <b>b</b> )	MIMO Receiver	
Trai	ning			Adaptation	

# Outline

- Neural Networks Demystified
- Optical Computing Examples
- Addition
- Multiplication
- Convolution
- Precision
- Discussion

#### 1<sup>st</sup> Optical Computing Example: 4600-year-old Egyptian Lens



- The "eyes" appear to follow the observer as they move about the statue
- On display at Louvre Museum, Paris

#### Widely Used Optical Computing Example: Eyeglasses

- Two lenses in a wooden frame, Italy, 1280's
- Lens processing is 2-D spatial filtering or 2-D convolution, i.e., inference
- A hypothetical electronic lens processes 24-bit RGB 512x512 pixel image at 120 frames/sec
  - $\rightarrow$  ~25 trillion 8-bit Multiply-Accumulates/sec
- Zero incremental energy



#### Widely Used Optical Computing Example: Eyeglasses

- Two lenses in a wooden frame, Italy, 1280's
- Lens processing is 2-D spatial filtering or 2-D convolution, i.e., inference
- A hypothetical electronic lens processes 24-bit RGB 512x512 pixel image at 120 frames/sec
  - $\rightarrow$  ~25 trillion 8-bit Multiply-Accumulates/sec
- Zero incremental energy
- Problem: fixed focus (fixed coefficients)
- Solution: Ben Franklin bi-focal eyeglasses
  → 1 bit of programmability





#### Training



#### Telecom Optical Computing Example: DCF

- DCF (Dispersion Compensation Fiber) used in every Telecom link in the '90s
- Passive, complex optical signal processing (computing)
- Zero incremental energy use (ignoring amplification for loss)
- Fixed compensation; requires a custom length spool for every link
- Dominant compensation approach despite extensive R&D into alternatives



# Telecom Optical Computing Example: DCF

- DCF (Dispersion Compensation Fiber) used in every Telecom link in the '90s
- Passive, complex optical signal processing (computing)
- Zero incremental energy use (ignoring amplification for loss)
- Fixed compensation; requires a custom length spool for every link
- Dominant compensation approach despite extensive R&D into alternatives
- Coherent DSP CMOS ASIC with adaptive equalization introduced 20 years ago
- Over time, completely replaced DCF and all other optical compensation techniques



# Telecom Optical Computing Example: DCF

- DCF (Dispersion Compensation Fiber) used in every Telecom link in the '90s
- Passive, complex optical signal processing (computing)
- Zero incremental energy use (ignoring amplification for loss)
- Fixed compensation; requires a custom length spool for every link
- Dominant compensation approach despite extensive R&D into alternatives
- Coherent DSP CMOS ASIC with adaptive equalization introduced 20 years ago
- Over time, completely replaced DCF and all other optical compensation techniques
- Same as happened to analog computing approaches in other fields; there were all replaced by digital computing



# Outline

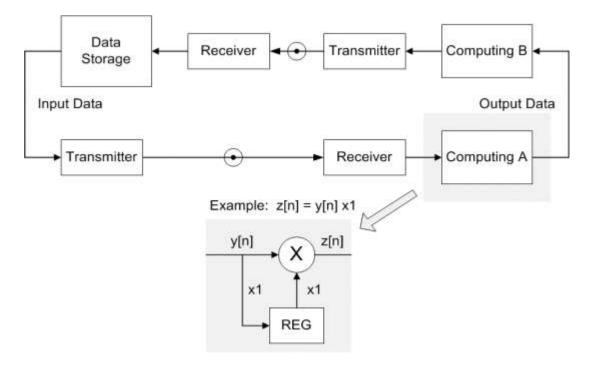
- Neural Networks Demystified
- Optical Computing Examples

#### Addition

- Multiplication
- Convolution
- Precision
- Discussion

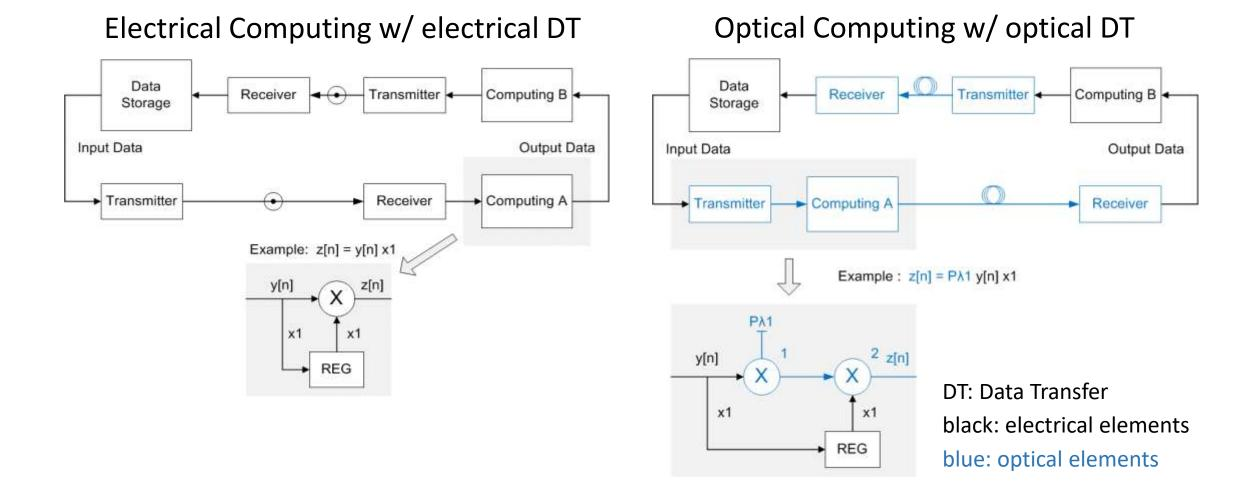
#### Data Transfer Compute Model Optimized for Math Operations

Electrical Computing w/ electrical DT



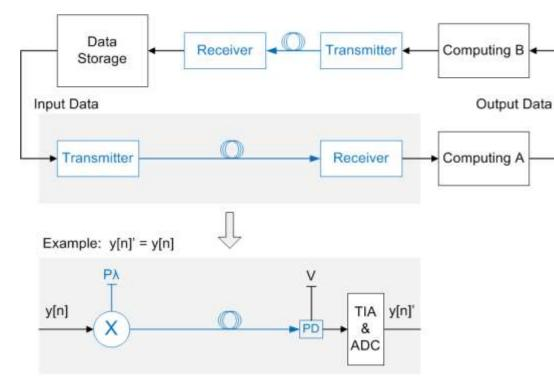
DT: Data Transfer black: electrical elements

#### Apples-to-Oranges Energy Use Comparison Models



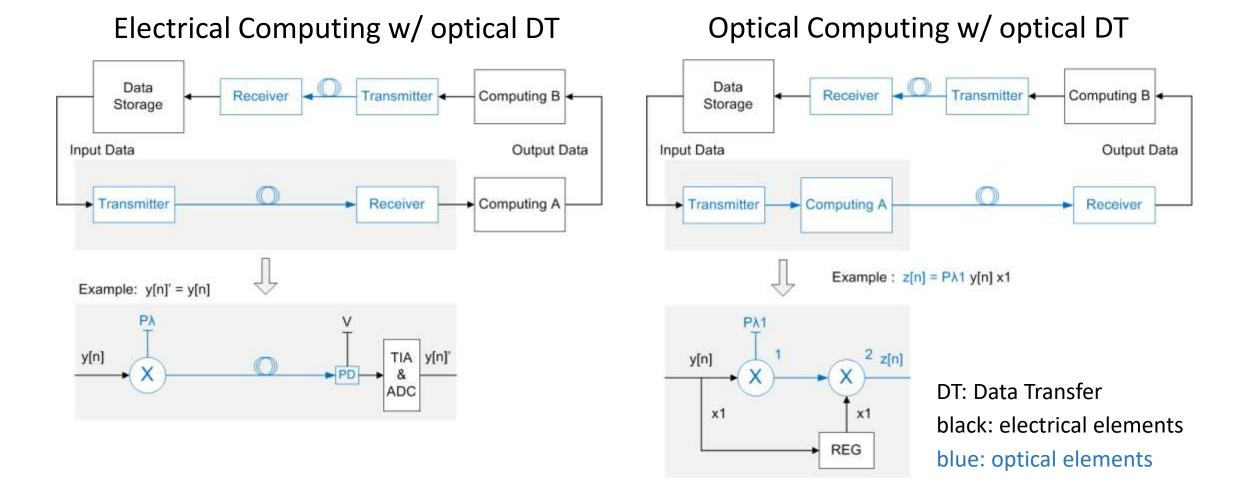
### Data Transfer Compute Model Optimized for Math Operations

Electrical Computing w/ optical DT



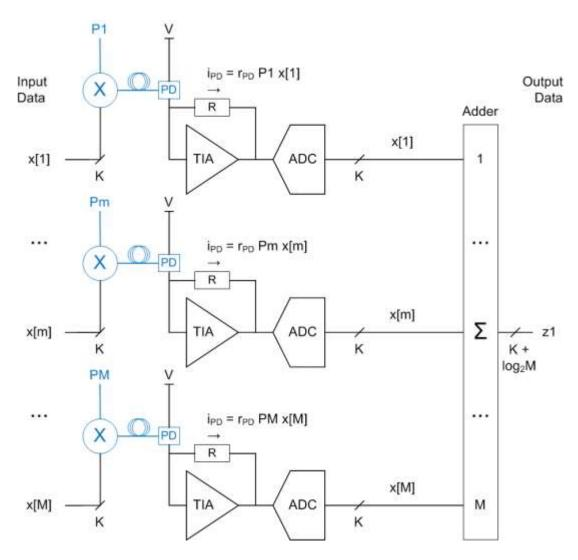
DT: Data Transfer black: electrical elements blue: optical elements

#### Apples-to-Apples Energy Use Comparison Models



Optical Computing Fundamentals and Applications / TuF3.4 /2022 IEEE Photonics Conference (IPC) / 15 Nov. 2022 / Chris Cole / Copyright 2022 Coherent Corp. 20

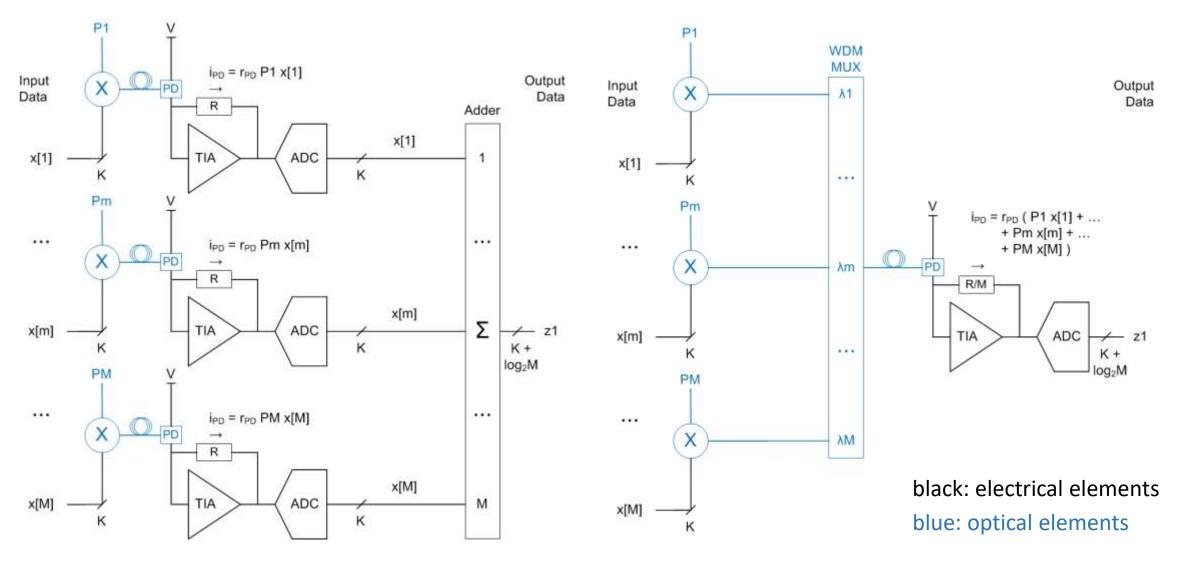
#### Electrical Parallel Addition (column sum) Model



black: electrical elements blue: optical elements

Optical Computing Fundamentals and Applications / TuF3.4 /2022 IEEE Photonics Conference (IPC) / 15 Nov. 2022 / Chris Cole / Copyright 2022 Coherent Corp. 21

#### Electrical and Optical Parallel Addition (column sum) Models



Optical Computing Fundamentals and Applications / TuF3.4 /2022 IEEE Photonics Conference (IPC) / 15 Nov. 2022 / Chris Cole / Copyright 2022 Coherent Corp. 22

#### CMOS Adder Energy Use

CMOS node	Delay	Energy/op (max)	Input	Rate	Energy
nm	ps	fJ	bits/op	Gops/s	fJ/bit
7	40	50	16	25	2.9
7	30	40	16	33	2.5
			ć	average	2.7

Q. Xie, X. Lin, S. Chen, M. Dousti and M. Pedram, "Performance Comparisons between 7nm FinFET and Conventional Bulk CMOS Standard Cell Libraries," *IEEE Transactions on Circuits and Systems II: Express Briefs,* vol. 62, no. 8, pp. 761-765, August 2015.

A. Vatanjou, E. Lte, T. Ytterdal and S. Aunet, "Ultra-low Voltage and Energy Efficient Adders in 28nm FDSOI Exploring Poly-biasing for Device Sizing," Microprocessors & Microsystems, vol. 56, no. C, pp. 92-100, February 2018.

A. Stillmaker and B. Baas, "Scaling equations for the accurate prediction of CMOS device performance," Integration the VLSI journal, vol. 58, pp. 74-81, February 2017.

#### Energy Use of High-speed CMOS ADCs

Output	Rate	CMOS node	Effective bits	Energy	Reference
Bits	GS/s	nm	ENOB	fJ/bit	
6	24	28	4.5	210	[32]
6	3.3	28	5.4	310	[33]
8	10	65	6.4	800	[34]
8	1	28	7.3	350	[35]
8	28	7	5.0	355	[36]

References from C. Cole, "Optical and electrical programmable computing energy use comparison," Optics Express, Vol. 29, Issue 9, pp. 13153-13170, 2021.

#### Electrical & Optical Addition Energy Use Comparison

- 30 Gops/sec 16-bit 7nm CMOS adder is 3/210 = 1/70 of 28 Gops/sec 8-bit 7nm CMOS ADC
- Energy use of CMOS Adder compared to ADC is insignificant, and can be ignored
- To increase ADC effective resolution by VM bits (same increase in SNR as from summing the output of M ADCs) requires M times the energy (theoretical)
- Energy use of M K-bit ADCs equals energy use of one (K + log<sub>2</sub>M)-bit ADC

#### Computing Addition optically instead of electrically does not save energy

# Electrical & Optical Addition Energy Use Comparison

- 30 Gops/sec 16-bit 7nm CMOS adder is 3/210 = 1/70 of 28 Gops/sec 8-bit 7nm CMOS ADC
- Energy use of CMOS Adder compared to ADC is insignificant, and can be ignored
- To increase ADC effective resolution by VM bits (same increase in SNR as from summing the output of M ADCs) requires M times the energy (theoretical \*)
- Energy use of M K-bit ADCs **equals** energy use of one (K + log<sub>2</sub>M)-bit ADC

Computing Addition optically instead of electrically does not save energy

\* ADC changes required to increase resolution by 1-bit, with constant power supply voltage:

 $\rightarrow$  4x lower ADC noise

 $\rightarrow$  4x higher ADC signal capacitor(s) C

- $\rightarrow$  4x higher gm to maintain constant gm/C (bandwidth)
- $\rightarrow$  4x higher i<sub>drain</sub>
- $\rightarrow$  4x higher ADC energy use

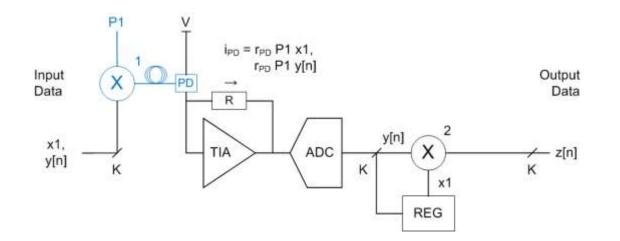
# Outline

- Neural Networks in Demystified
- Optical Computing Examples
- Addition

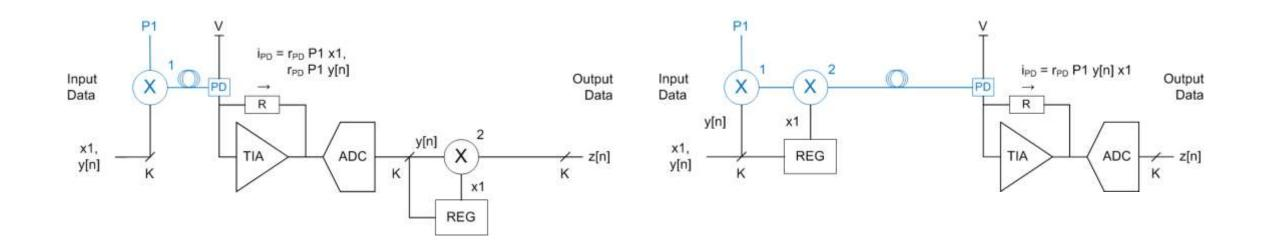
# Multiplication

- Convolution
- Precision
- Discussion

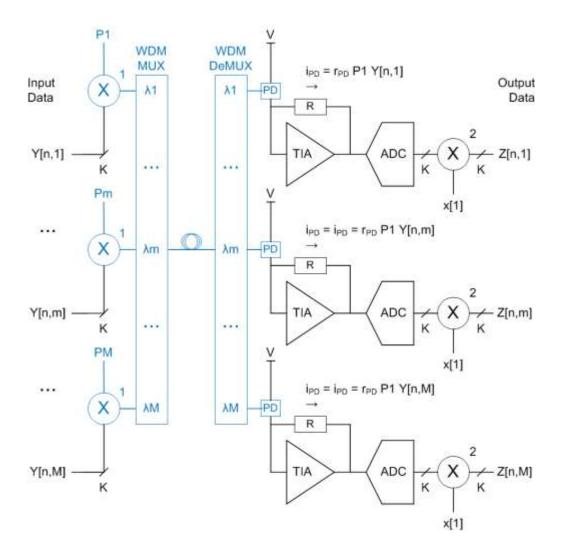
#### **Electrical Vector Multiplication Model**



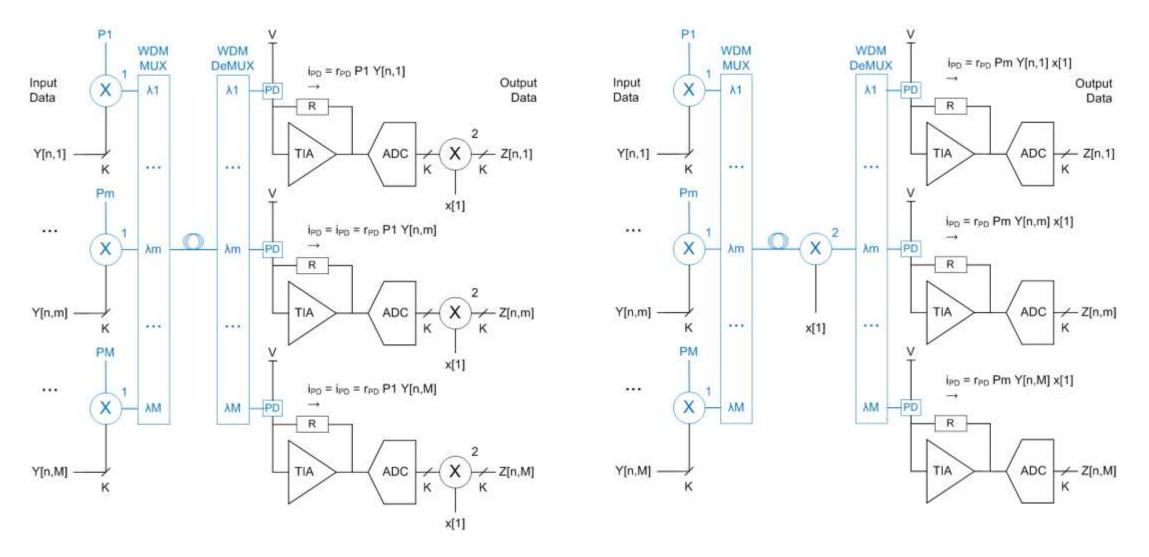
#### **Electrical and Optical Vector Multiplication Models**



#### **Electrical Parallel Vector Multiplication Model**



#### Electrical and Optical Parallel Vector Multiplication Models



Optical Computing Fundamentals and Applications / TuF3.4 /2022 IEEE Photonics Conference (IPC) / 15 Nov. 2022 / Chris Cole / Copyright 2022 Coherent Corp. 31

### Energy Use of CMOS 16-bit Multipliers

CMOS node nm	<b>Delay</b> ps	Energy/op (max) fJ	<b>Input</b> bits/op	<b>Rate</b> Gops/s	<b>Energy</b> fJ/bit
7	58	296	16	17.5	19
7	40	310	16	25	19

Q. Xie, X. Lin, S. Chen, M. Dousti and M. Pedram, "Performance Comparisons between 7nm FinFET and Conventional Bulk CMOS Standard Cell Libraries," *IEEE Transactions on Circuits and Systems II: Express Briefs,* vol. 62, no. 8, pp. 761-765, August 2015.

D. Baran, M. Aktan, and V. Oklobdzija, "Energy Efficient Implementation of Parallel CMOS Multipliers with Improved Compressors," in ACM/IEEE International Symposium on Low-Power Electronics and Design (ISLPED), pp. 147–152, August 2010.

A. Stillmaker and B. Baas, "Scaling equations for the accurate prediction of CMOS device performance," Integration the VLSI journal, vol. 58, pp. 74-81, February 2017.

#### Electrical & Optical Multiplication Energy Use Comparison

- 25 Gops/sec 16-bit 7nm CMOS multiplier is 19/210 = 1/11 of 28 Gops/sec 8-bit 7nm CMOS ADC
- Energy use of CMOS Multiplier compared to CMOS ADC is insignificant, and can be ignored
- Electrical and Optical Multiplication models have the same ADC energy use

#### Computing Multiplication optically instead of electrically does not save energy

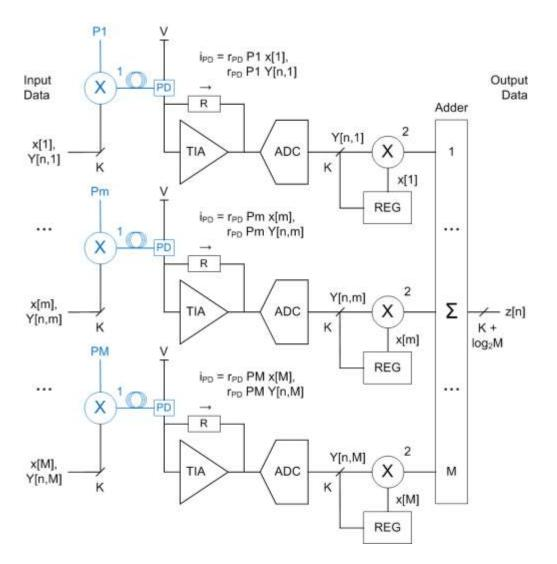
# Outline

- Neural Networks Demystified
- Optical Computing Examples
- Addition
- Multiplication

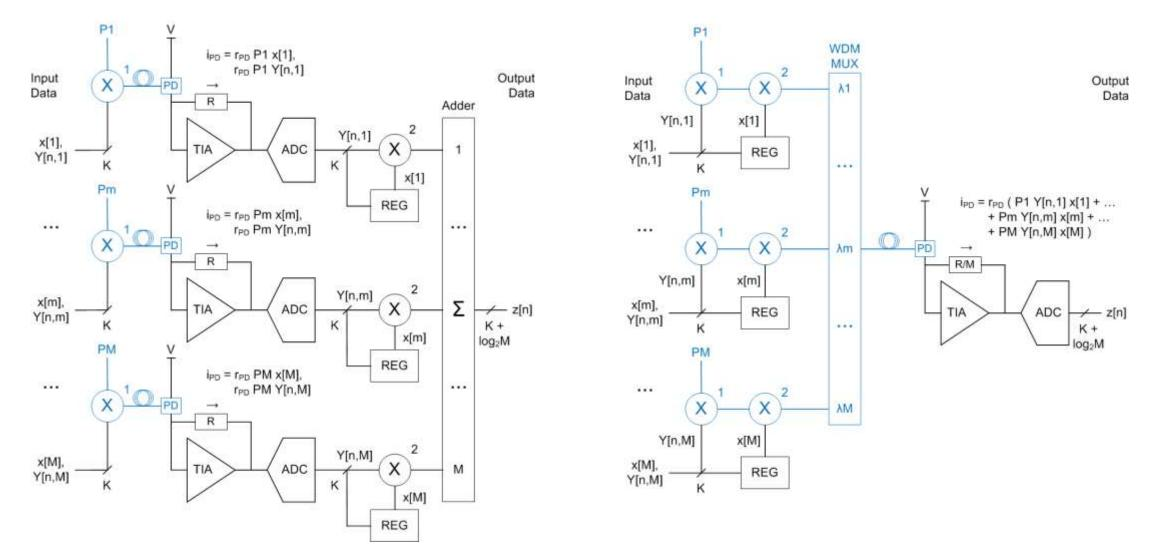
#### Convolution

- Precision
- Discussion

#### **Electrical Matrix Vector Product Computation Model**

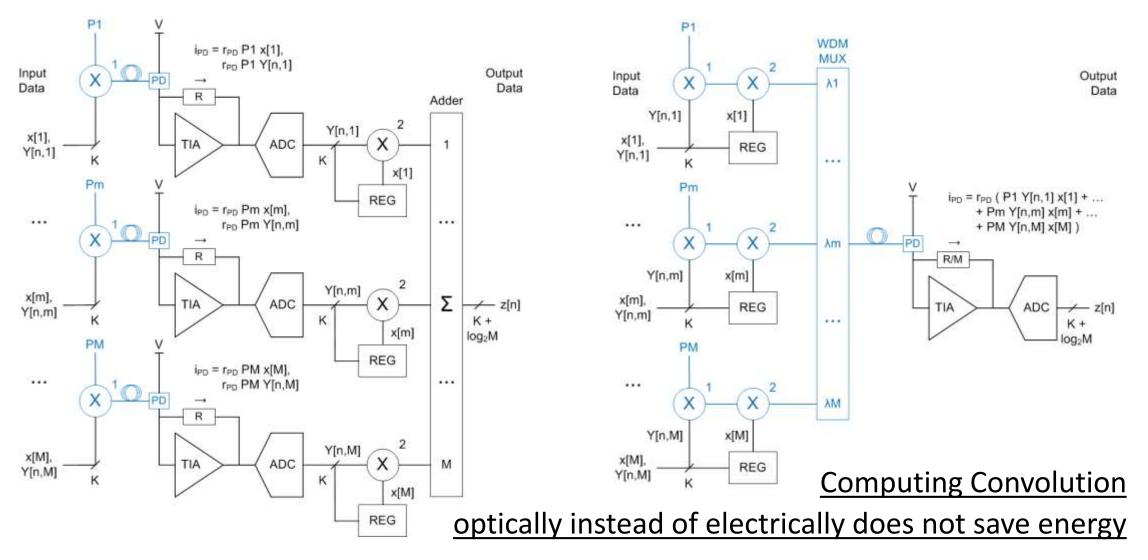


#### **Electrical & Optical Matrix Vector Product Computation Models**



Optical Computing Fundamentals and Applications / TuF3.4 /2022 IEEE Photonics Conference (IPC) / 15 Nov. 2022 / Chris Cole / Copyright 2022 Coherent Corp. 36

#### Electrical & Optical Matrix Vector Product Computation Models



Optical Computing Fundamentals and Applications / TuF3.4 /2022 IEEE Photonics Conference (IPC) / 15 Nov. 2022 / Chris Cole / Copyright 2022 Coherent Corp. 37

# Optical Datacom Filter CMOS Computing Example: Fast FFE

- FFE (Feed Forward Equalizer) processing is convolution
- Same processing as applying weights in a neuron (inference)
- Used in high volume 56 Gb/sec and 112 Gb/sec per lane PHY (CDR) optical receivers
- Architecture: ADC + CMOS DSP with only CTLE analog pre-compensation
- Optical receiver FFE is the perfect problem for optical computing:
  - high bit rate
  - low precision
  - low number of coefficients
  - digital to optical & optical to digital conversion already in place
  - zero incremental energy use
- Yet all optical receivers use CMOS DSP FFEs, and none use optical computing

#### CMOS Multiplier and FFE MAC Energy Use

MAC Type	CMOS node	Delay	Energy/op (max)	Input	Rate	Energy
	nm	ps	fJ	bits/op	Gops/s	fJ/bit
Adder & Multiplier	7	58	367	16	17.5	23
FFE	7	11	159	8	90	20

Q. Xie, X. Lin, S. Chen, M. Dousti and M. Pedram, "Performance Comparisons between 7nm FinFET and Conventional Bulk CMOS Standard Cell Libraries," *IEEE Transactions on Circuits and Systems II: Express Briefs,* vol. 62, no. 8, pp. 761-765, August 2015.

C. Menolfi, M. Braendli, P. Francese, T. Morf, A. Cevrero, M. Kossel, L. Kull, D. Luu, I. Ozkaya and T. Toifl, "A 112Gb/s 2.6pJ/b 8-tap FFE PAM-4 SST TX in 14nm CMOS," in IEEE International Solid-State Circuits Conference Digest of Technical Papers, pp. 104-105, February 2018.

A. Stillmaker and B. Baas, "Scaling equations for the accurate prediction of CMOS device performance," Integration the VLSI journal, vol. 58, pp. 74-81, February 2017.

# Why All Optical Receivers use CMOS DSP FFEs

- 7nm CMOS 90 Gops/sec 8-bit MAC is 20/210 = 1/10 of 28 Gops/sec 8-bit 7nm CMOS ADC
- Programmability, testability, repeatability and manufacturability are critical in commercial products
- If **20 fJ/bit** 7nm CMOS MAC energy use is too high, wait a few years:
  - core digital logic energy use is dropping with each node shrink
  - 3nm CMOS will be < 8 fJ/bit</li>
  - in contrast, I/O and analog circuit energy use is plateauing with node shrinks

#### <u>Computing Convolution optically instead of electrically does not save energy</u>

A. Stillmaker and B. Baas, "Scaling equations for the accurate prediction of CMOS device performance," *Integration the VLSI journal*, vol. 58, pp. 74-81, February 2017.

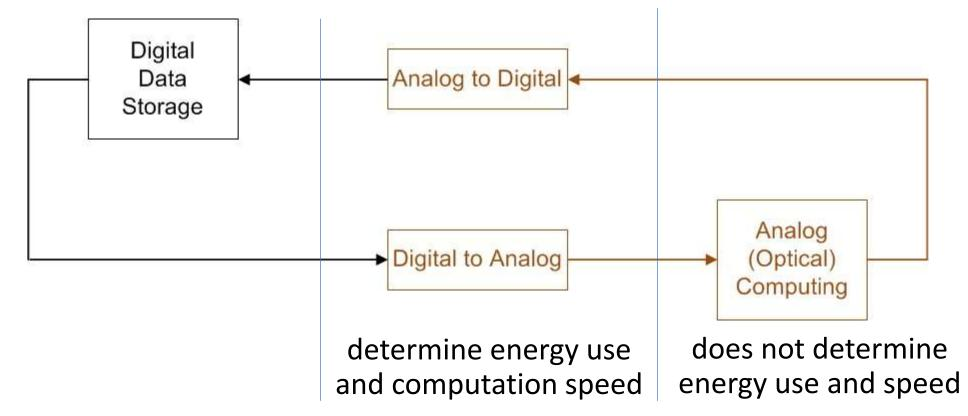
# Outline

- Neural Networks Demystified
- Optical Computing Examples
- Addition
- Multiplication
- Convolution
- Precision
- Discussion

#### ML in the Datacenter

- The trend in machine learning is towards greater scale, complexity and programmability
- Model size increases are orders of magnitude to be meaningful.
- Optical computing precision and complexity scale poorly making them not useful in datacenters, resulting in zero deployment
- Web2.0 datacenter operators are not interested in low-resolution ML computing
  - TPUs and GPUs have 8-bit integer modes; they are rarely used
- There is interest in FP8 (Floating Point 8) for some ML applications
  - Two orders of magnitude greater dynamic range than practical optical precision
- Bigger problem is that precision of optical computing systems is rarely measured

# Generic Model of Mixed Signal Computing System



- ENOB (effective number of bits) is a fundamental figure of merit of mixed systems
- ENOB has been measured for decades, for example using test tones and FFT processing to determine SNR (ENOB = (SNR<sub>dB</sub> 1.76)/6.02)

# **Optical Computing Precision Characterization**

- Optical Computing results rarely, if ever, include measurement of underlying precision
- Instead, they
  - quote the precision of ADC and DAC components, which is not system precision,
  - run ML models and use convergence results to conclude that the unknown and unmeasured underlying precision is good enough for the application
- Treating a system as a block box with underlying parameters unknown is not modern engineering; it's pre 19<sup>th</sup> Century craftsmanship
- Performance claims for an Optical Computing system, without fully analyzed and measured ENOB, have no justification

# Outline

- Neural Networks Demystified
- Optical Computing Examples
- Addition
- Multiplication
- Convolution
- Precision



# **Optical Pre-processing**

- Optical Computing is very effective as pre-processing before O-to-E conversion
  - Eyeglasses
  - Digital camera front-end
  - LIDAR
  - FSO Beamformer
  - Microscopy
- Implementations are highly domain specific; there are no generic solutions
- Optical pre-processing is a great area for research and development

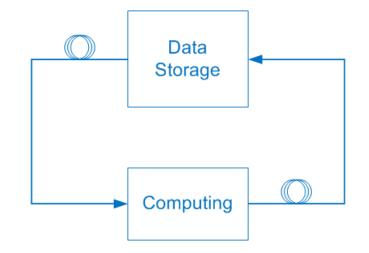
#### **General Purpose Optical Computing**

- Publications mostly compare optical computing using optical data transfer, to electrical computing using electrical data transfer, and incorrectly attribute low energy use to computing even though it's insignificant
- Total optical or electrical programmable computing energy use is dominated by data transfer and conversion to and from digital memory; computing is negligible in comparison
- Systems rarely have measured ENOB, therefore their performance claims are unsupported

# **General Purpose Optical Computing**

- Publications mostly compare optical computing using optical data transfer, to electrical computing using electrical data transfer, and incorrectly attribute low energy use to computing even though it's insignificant
- Total optical or electrical programmable computing energy use is dominated by data transfer and conversion to and from digital memory; computing is negligible in comparison
- Systems rarely have measured ENOB, therefore their performance claims are unsupported
- General purpose optical computing has no advantages, and its many disadvantages result in no commercial use
- It should be avoided in research and development

#### There is Hope for General Purpose Optical Computing



#### blue: optical elements

#### It just needs dense optical RAM.



#### **Optical Computing Fundamentals and Applications**

## Thank you

The Annual Conference of the IEEE Photonics Society



Optical Computing Fundamentals and Applications / TuF3.4 /2022 IEEE Photonics Conference (IPC) / 15 Nov. 2022 / Chris Cole / Copyright 2022 Coherent Corp. 50